
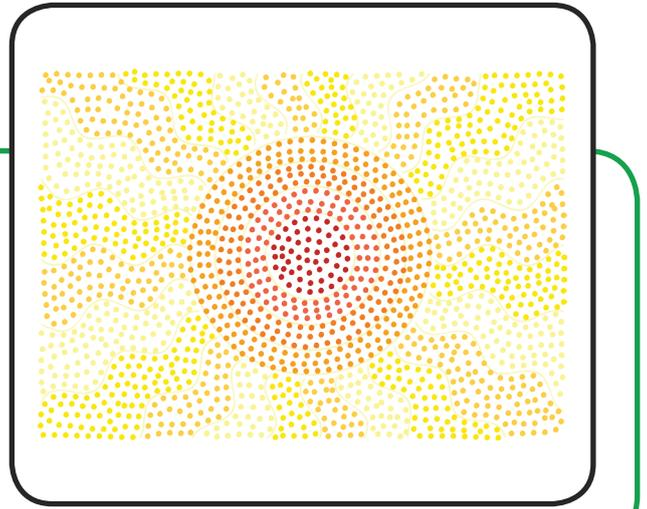



# Sunshine Dot Painting

## You will need:


- a sunshine template (this will need to be printed in very light greyscale)
- water pot
- yellow paint
- red paint
- orange paint
- white paint
- cotton buds




Take a sunshine template.



Carefully dip the tip of a cotton bud into one of the paint colours.



Fill one section of the template with this colour. Take care that the dots don't touch each other.



Work through the different sections of the template using the coloured paints to represent the sun.

## Top Tip:

You could make the colour orange using red and yellow paint. Experiment with mixing white paint to see what happens to your other colours.

